# IN THE UNITED STATES DISTRICT COURT FOR THE EASTERN DISTRICT OF TEXAS MARSHALL DIVISION

<b>OYSTER</b>	OPTICS.	LL	C.
CIDIL	OI IICO,		$\sim$ ,

Plaintiff,

Civil Action No. 2:16-cv-1295

v.

INFINERA CORPORATION,

Defendant.

**JURY TRIAL DEMANDED** 

## **COMPLAINT FOR PATENT INFRINGEMENT**

This is an action for patent infringement arising under the Patent Laws of the United States of America, 35 U.S.C. § 1 *et seq.* in which Plaintiff Oyster Optics, LLC ("Oyster" or "Plaintiff") makes the following allegations against Defendant Infinera Corporation ("Infinera" or "Defendant").

#### **PARTIES**

- Oyster Optics, LLC is a Texas company, and has a place of business at 11921
   Freedom Drive, Suite 550, Reston, VA 20190.
- 2. On information and belief, Infinera Corporation is a Delaware corporation with its principal place of business at 140 Caspian Court, Sunnyvale, CA 94089-1000. Infinera also has an office located at 4100 Midway Road, Suite 1120, Carrollton, TX 75007. Infinera can be served through its registered agent, Corporation Service Company DBA CSC-Lawyers INCO, 211 E. 7th Street, Suite 620, Austin, TX 78701. On information and belief, Infinera product(s)

power CyrusOne's Texas Internet Exchange (IX), the first statewide IX in the United States. On information and belief, Transmode AB ("Transmode") was a company originally based in Stockholm, Sweden. On information and belief, Infinera acquired Transmode in August 2015.

### **JURISDICTION AND VENUE**

- 3. This action arises under the patent laws of the United States, Title 35 of the United States Code. Accordingly, this Court has subject matter jurisdiction under 28 U.S.C. §§ 1331 and 1338(a).
- 4. This Court has personal jurisdiction over Defendant in this action because, among other reasons, Defendant has committed acts within the Eastern District of Texas giving rise to this action and has established minimum contacts with the forum state of Texas. Defendant directly and/or through subsidiaries or intermediaries (including distributors, retailers, and others), has committed and continues to commit acts of infringement in this District by, among other things, making, using, importing, offering for sale, and/or selling products and/or services that infringe the patents-in-suit. Thus, Defendant purposefully availed itself of the benefits of doing business in the State of Texas and the exercise of jurisdiction over Defendant would not offend traditional notions of fair play and substantial justice. Defendant is registered to do business in the State of Texas, and has appointed Corporation Service Company DBA CSC-Lawyers INCO, 211 E. 7th Street, Suite 620, Austin, TX 78701 as its agent for service of process.

<sup>&</sup>lt;sup>1</sup> See., e.g., Global Data Center Solutions Provider CyrusOne Partners with Infinera to Deploy High-Speed Cloud-Based Services in Texas (March 13, 2013), https://www.infinera.com/global-data-center-solutions-provider-cyrusone-partners-with-infinera-to-deploy-high-speed-cloud-based-services-in-texas/.

5. Venue is proper in this District under 28 U.S.C. §§ 1391 (b)-(c) and 1400(b) because Defendant is subject to personal jurisdiction in this District, have transacted business in this District and have committed acts of patent infringement in this District.

### **BACKGROUND**

- 6. In the early 2000s, Oyster Optics, Inc., a research, development, and engineering company, was focused upon innovation in government, commercial, security, and broad-band applications of leading edge fiber optics technology. Mr. Peter ("Rocky") Snawerdt was at Oyster Optics, Inc. when he invented the subject matter of U.S. Patent Nos. 6,469,816; 6,476,952; 6,594,055; 7,099,592; 7,620,327; 8,374,511; and 8,913,898 (collectively, "asserted patents" or "patents-in-suit").
- 7. Oyster is the owner by assignment of United States Patent No. 6,469,816 ("the '816 Patent") entitled "Phase-Modulated Fiber Optic Telecommunications System." The '816 Patent was duly and legally issued by the United States Patent and Trademark Office on October 22, 2002. A true and correct copy of the '952 Patent is included as Exhibit A.
- 8. Oyster is the owner by assignment of United States Patent No. 6,476,952 ("the '952 Patent") entitled "Phase-Modulated Fiber Optic Telecommunications System." The '952 Patent was duly and legally issued by the United States Patent and Trademark Office on November 5, 2002. A true and correct copy of the '952 Patent is included as Exhibit B.
- 9. Oyster is the owner by assignment of United States Patent No. 6,594,055 ("the '055 Patent") entitled "Secure Fiber Optic Telecommunications System and Method." The '055 Patent was duly and legally issued by the United States Patent and Trademark Office on July 15, 2003. A true and correct copy of the '055 Patent is included as Exhibit C.

- 10. Oyster is the owner by assignment of United States Patent No. 7,099,592 ("the '592 Patent") entitled "Telecommunications Card for Secure Optical Data Transmission and Installation Method." The '592 Patent was duly and legally issued by the United States Patent and Trademark Office on August 29, 2006. A true and correct copy of the '592 Patent is included as Exhibit D.
- 11. Oyster is the owner by assignment of United States Patent No. 7,620,327 ("the '327 Patent") entitled "Fiber Optic Telecommunications Card with Energy Level Monitoring." The '327 Patent was duly and legally issued by the United States Patent and Trademark Office on November 17, 2009. A true and correct copy of the '327 Patent is included as Exhibit E.
- 12. Oyster is the owner by assignment of United States Patent No. 8,374,511 ("the '511 Patent") entitled "Fiber Optic Telecommunications Card with Energy Level Monitoring." The '511 Patent was duly and legally issued by the United States Patent and Trademark Office on February 12, 2013. A true and correct copy of the '511 Patent is included as Exhibit F.
- 13. Oyster is the owner by assignment of United States Patent No. 8,913,898 ("the '898 Patent") entitled "Fiber Optic Telecommunications Card with Energy Level Monitoring." The '898 Patent was duly and legally issued by the United States Patent and Trademark Office on December 16, 2014. A true and correct copy of the '898 Patent is included as Exhibit G.

# **COUNT I**

#### **INFRINGEMENT OF THE '816 PATENT**

- 14. Oyster references and incorporates by reference paragraphs 1 through 13 of this Complaint.
- 15. On information and belief, Defendant makes, use, offers for sale and/or sells in the United States the Accused Instrumentalities that infringe various claims of the '816 Patent,

and continues to do so. These products include, for example, Infinera's DTN Family, DTN-X Family, Cloud Xpress Family, and Transmode's TM-4000 platforms.<sup>2</sup> The exemplary infringing products shall be referred to hereinafter as the "Infinera DTN Accused Instrumentalities."

16. The Infinera DTN Accused Instrumentalities are a fiber optic data transmission system. For example, Infinera advertised that "coherent technologies . . . require an unusual mixture of optical, digital and radio modem experience, coupled with a very demanding optical transmitter and receiver circuit design." Infinera advertised that "a world class coherent engineering team and has made a significant investment in coherent technology development, which is clearly illustrated by the performance of its highly integrated implementation. Further, the figure below shows Infinera DTN System Architecture line fibers connected to transmitter photonic integrated circuit and receiver photonic integrated circuit. Also, Infinera's "DLM provides full retiming, reshaping, regeneration, and recoding services for each optical wavelength."

<sup>&</sup>lt;sup>2</sup> See, e.g., Products Overview, Infinera Corporation,

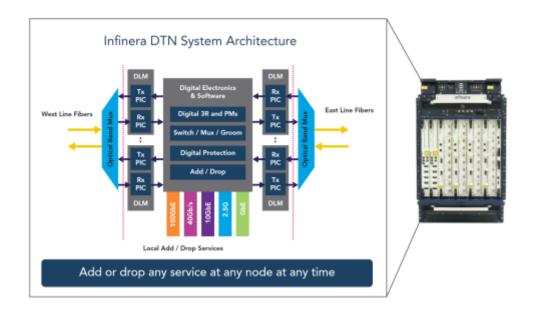
https://www.infinera.com/products/overview/ (last visited Oct. 26, 2016); *The Infinera Intelligent Transport Network Portfolio*, Infinera Corporation, https://www.infinera.com/wp-content/uploads/2015/07/infinera-br-product-overview-transport-networks.pdf (last visited Oct. 26, 2016); *DTN*, Infinera Corporation, https://www.infinera.com/products/infinera-dtn/ (last visited Oct. 26, 2016).

<sup>&</sup>lt;sup>3</sup> Coherent WDM Technologies, INFINERA CORPORATION, https://www.infinera.com/wp-content/uploads/2015/07/Infinera\_Coherent\_Tech.pdf at 4 (last visited Oct. 26, 2016).

<sup>&</sup>lt;sup>4</sup> *Id.* ("This is known, depending on the exact details of the implementation, as phase-shift keying (PSK), binary phase-shift keying (BPSK), or if the data is differentially encoded so that the bits are represented by phase changes, and not the absolute phase states, DPSK").

<sup>&</sup>lt;sup>5</sup> See, e.g., Id.

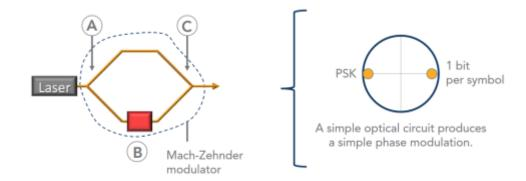
<sup>&</sup>lt;sup>6</sup> *Id*.



17. On information and belief, the Infinera DTN Accused Instrumentalities comprise a transmitter having a laser emitting a continuous wave light. For example, see the figure below from Infinera. As another example, Infinera advertised that "the basic principle of amplitude/phase modulation in which there is a simple transmitter circuit that uses a Mach-Zehnder modulator (MZM) to encode one data stream onto the optical carrier." Also, the figure below shows that "light from the laser enters the MZM at Point A, and is divided in two so that it passes over the upper and lower arms of the waveguide."

<sup>&</sup>lt;sup>7</sup> *Id*.

<sup>&</sup>lt;sup>8</sup> *Id.* at 5.



- 18. On information and belief, the Infinera DTN Accused Instrumentalities comprise a telecommunications optical fiber connected to at least one receiver, the phase-modulator being connected to the telecommunications fiber so that the phase-modulated information optical signal is transmitted over the telecommunications fiber without recombining with the continuous wave light. For example,
- 19. On information and belief, Defendant has directly infringed and continues to directly infringe the '816 Patent by, among other things, making, using, offering for sale, and/or selling the '816 Infinera DTN Accused Instrumentalities. On information and belief, such products and/or services are covered by one or more claims of the '816 Patent's including at least claim 1.
- 20. By making, using, offering for sale, and/or selling the '816 Infinera DTN Accused Instrumentalities infringing the '816 Patent, Defendant has injured Oyster and is liable to Oyster for infringement of the '816 Patent pursuant to 35 U.S.C. § 271(a) directly and/or under the doctrine of equivalents.
- 21. In addition, Defendant actively induces others, including without limitation customers and end users of Infinera DTN Accused Instrumentalities, services based thereupon, and related products and/or processes, to directly infringe each and every claim limitation, including without limitation claim 1 of the '816 Patent, in violation of 35 U.S.C. § 271(b). Upon

information and belief, Defendant's customers and/or end users have directly infringed and are directly infringing each and every claim limitation, including without limitation claim 1 of the '816 Patent. Defendant has actual knowledge of the '816 Patent at least as of service of this Complaint. Defendant is knowingly inducing its customers and/or end users to directly infringe the '816 Patent, with the specific intent to encourage such infringement, and knowing that the induced acts constitute patent infringement. Defendant's inducement includes, for example, providing technical guides, product data sheets, demonstrations, software and hardware specifications, installation guides, and other forms of support that induce its customers and/or end users to directly infringe the '816 Patent.

22. Further, Defendant is contributing to the infringing acts of others, such as its customers, end users, and/or service providers in selling, offering to sell or importing in the into the United States the Infinera DTN Accused Instrumentalities or components thereof which have been especially made or especially adapted for use. For example, according to Infinera "coherent technologies . . . require an unusual mixture of optical, digital and radio modem experience, coupled with a very demanding optical transmitter and receiver circuit design."9 Infinera advertised that "a world class coherent engineering team and has made a significant investment in coherent technology development, which is clearly illustrated by the performance of its highly integrated implementation. <sup>10</sup> Upon information and belief, Defendant's customers, end users, and/or service providers have directly infringed and are directly infringing each and every claim limitation of claim 1 of the '816 Patent. Defendant has actual knowledge of the '816

<sup>&</sup>lt;sup>9</sup> Coherent WDM Technologies, INFINERA CORPORATION, https://www.infinera.com/wpcontent/uploads/2015/07/Infinera Coherent Tech.pdf at 4 (last visited Oct. 26, 2016). <sup>10</sup> Id. ("This is known, depending on the exact details of the implementation, as phase-shift keying (PSK), binary phase-shift keying (BPSK), or if the data is differentially encoded so that the bits are represented by phase changes, and not the absolute phase states, DPSK").

Patent at least as of service of this Complaint. Defendant is therefore a contributory infringer under 35 U.S.C. § 271(c).

- 23. To the extent facts learned in discovery show that Defendant's infringement of the '816 Patent is or has been willful, Oyster reserves the right to request such a finding at time of trial.
- 24. As a result of Defendant's infringement of the '816 Patent, Oyster has suffered monetary damages in an amount adequate to compensate for Defendant's infringement, but in no event less than a reasonable royalty for the use made of the invention by Defendant, together with interest and costs as fixed by the Court, and Oyster will continue to suffer damages in the future unless Defendant's infringing activities are enjoined by this Court.
- 25. Unless a permanent injunction is issued enjoining Defendant and its agents, employees, representatives, affiliates, and all others acting or in active concert therewith from infringing the '816 Patent, Oyster will be greatly and irreparably harmed.

#### **COUNT II**

# **INFRINGEMENT OF THE '952 PATENT**

- 26. Oyster references and incorporates by reference paragraphs 1 through 25 of this Complaint.
- 27. On information and belief, Defendant makes, use, offers for sale and/or sells in the United States Infinera DTN Accused Instrumentalities that infringe various claims of the '952 Patent, and continues to do so.
- 28. On information and belief, the Infinera DTN Accused Instrumentalities are optical data transmitters. For example, see the figure below from Infinera. As another example, Infinera advertised that "the basic principle of amplitude/phase modulation in which there is a

simple transmitter circuit that uses a Mach-Zehnder modulator (MZM) to encode one data stream onto the optical carrier."<sup>11</sup> Also, a figure shown previously shows that "light from the laser enters the MZM at Point A, and is divided in two so that it passes over the upper and lower arms of the waveguide."<sup>12</sup>

- 29. On information and belief, the Infinera DTN Accused Instrumentalities comprise a laser for producing light, as shown in the above exemplary figures. As another example, Infinera advertised that that "light from the laser enters the MZM at Point A, and is divided in two so that it passes over the upper and lower arms of the waveguide."<sup>13</sup>
- 30. On information and belief, the Infinera DTN Accused Instrumentalities comprise a phase modulator phase modulating the light, as shown in the examples above. As another example, Infinera advertised that "the basic principle of amplitude/phase modulation in which there is a simple transmitter circuit that uses a Mach-Zehnder modulator (MZM) to encode one data stream onto the optical carrier."<sup>14</sup>
- 31. On information and belief, the Infinera DTN Accused Instrumentalities comprise an electronic control circuit for receiving an electronic input data stream and controlling the phase-modulator, the electronic control circuit including an input data circuit having an electronic delay. For example, DQPSK comprises simultaneous transmission of two DPSK signals, with 90° phase difference between the two signals. As a result, both the transmitter and receiver designs are similar to those in DPSK systems. A DPSK transmitter used for

<sup>&</sup>lt;sup>11</sup> Coherent WDM Technologies, INFINERA CORPORATION, https://www.infinera.com/wp-content/uploads/2015/07/Infinera\_Coherent\_Tech.pdf at 4 (last visited Oct. 26, 2016).

<sup>&</sup>lt;sup>12</sup> *Id.* at 5.

<sup>&</sup>lt;sup>13</sup> *Id.* at 5.

<sup>&</sup>lt;sup>14</sup> *Id*. at 4.

communication comprise a feedback loop in a precoder with a time delay "T" feeding into an exclusive-or gate along with the input data stream. Further, a previously presented figure shows the Infinera DTN System Architecture line fibers connected to transmitter photonic integrated circuit and receiver photonic integrated circuit. Also, Infinera's "DLM provides full retiming, reshaping, regeneration, and recoding services for each optical wavelength." <sup>16</sup>

- 32. On information and belief, the Infinera DTN Accused Instrumentalities comprise a phase compensation circuit for altering an output of the input data circuit, the phase compensation circuit including an N-bit register for storing a desired phase compensation amount, an ALU for summing without carry the desired phase compensation amount, and a delayed feedback exclusive- or gate having a gate output and receiving the input data stream as an input. For example, a DPSK transmitter, which on information and belief is consistent with the design of the Infinera DTN Accused Instrumentalities, includes an exclusive-or gate receiving the input data stream as input and producing an output. On information and belief, a most significant bit of an ALU output of the ALU is fed together with the gate output through another exclusive-or gate.
- 33. On information and belief, Defendant has directly infringed and continues to directly infringe the '952 Patent by, among other things, making, using, offering for sale, and/or selling the '952 Infinera DTN Accused Instrumentalities. On information and belief, such products and/or services are covered by one or more claims of the '952 Patent's including at least claim 13.

<sup>&</sup>lt;sup>15</sup> See, e.g., Coherent WDM Technologies, INFINERA CORPORATION, https://www.infinera.com/wp-content/uploads/2015/07/Infinera\_Coherent\_Tech.pdf at 4 (last visited Oct. 26, 2016).

- 34. By making, using, offering for sale, and/or selling the '952 Infinera DTN Accused Instrumentalities infringing the '952 Patent, Defendant has injured Oyster and is liable to Oyster for infringement of the '952 Patent pursuant to 35 U.S.C. § 271(a) directly and/or under the doctrine of equivalents.
- customers and end users of Infinera DTN Accused Instrumentalities, services based thereupon, and related products and/or processes, to directly infringe each and every claim limitation, including without limitation claim 13 of the '952 Patent, in violation of 35 U.S.C. § 271(b). Upon information and belief, Defendant's customers and/or end users have directly infringed and are directly infringing each and every claim limitation, including without limitation claim 13 of the '952 Patent. Defendant has actual knowledge of the '952 Patent at least as of service of this Complaint. Defendant is knowingly inducing its customers and/or end users to directly infringe the '952 Patent, with the specific intent to encourage such infringement, and knowing that the induced acts constitute patent infringement. Defendant's inducement includes, for example, providing technical guides, product data sheets, demonstrations, software and hardware specifications, installation guides, and other forms of support that induce its customers and/or end users to directly infringe the '952 Patent.
- 36. To the extent facts learned in discovery show that Defendant's infringement of the '952 Patent is or has been willful, Oyster reserves the right to request such a finding at time of trial.
- 37. As a result of Defendant's infringement of the '952 Patent, Oyster has suffered monetary damages in an amount adequate to compensate for Defendant's infringement, but in no event less than a reasonable royalty for the use made of the invention by Defendant, together

with interest and costs as fixed by the Court, and Oyster will continue to suffer damages in the future unless Defendant's infringing activities are enjoined by this Court.

38. Unless a permanent injunction is issued enjoining Defendant and its agents, employees, representatives, affiliates, and all others acting or in active concert therewith from infringing the '952 Patent, Oyster will be greatly and irreparably harmed.

## **COUNT III**

## **INFRINGEMENT OF THE '055 PATENT**

- 39. Oyster references and incorporates by reference paragraphs 1 through 38 of this Complaint.
- 40. On information and belief, Defendant makes, use, offers for sale and/or sells in the United States Infinera DTN Accused Instrumentalities that infringe various claims of the '055 Patent, and continues to do so.
- 41. On information and belief, the Infinera DTN Accused Instrumentalities are optical data transmitters. For example, see the previous figures from Infinera. As another example, Infinera advertised that "the basic principle of amplitude/phase modulation in which there is a simple transmitter circuit that uses a Mach-Zehnder modulator (MZM) to encode one data stream onto the optical carrier." Also, a previous figure shows that "light from the laser enters the MZM at Point A, and is divided in two so that it passes over the upper and lower arms of the waveguide." <sup>18</sup>
- 42. On information and belief, the Infinera DTN Accused Instrumentalities comprise a light source producing light, as shown in the exemplary figures above. As another example,

<sup>&</sup>lt;sup>17</sup> *Coherent WDM Technologies*, INFINERA CORPORATION, https://www.infinera.com/wp-content/uploads/2015/07/Infinera\_Coherent\_Tech.pdf at 4 (last visited Oct. 26, 2016). <sup>18</sup> *Id.* 

Infinera advertised that that "light from the laser enters the MZM at Point A, and is divided in two so that it passes over the upper and lower arms of the waveguide." <sup>19</sup>

- 43. On information and belief, the Infinera DTN Accused Instrumentalities comprise a phase modulator for phase modulating light from the light source, as shown in the exemplary figures above. As another example, Infinera advertised that "the basic principle of amplitude/phase modulation in which there is a simple transmitter circuit that uses a Mach-Zehnder modulator (MZM) to encode one data stream onto the optical carrier." Also, the exemplary figures above show that "light from the laser enters the MZM at Point A, and is divided in two so that it passes over the upper and lower arms of the waveguide."
- 44. On information and belief, the Infinera DTN Accused Instrumentalities comprise a controller controlling the phase modulator. As discussed above, a DPSK transmitter used for communication comprises an encoder that controls the phase modulator.
- 45. On information and belief, the Infinera DTN Accused Instrumentalities comprise the controller including a delayed-feedback exclusive-or gate. For example, DQPSK comprises simultaneous transmission of two DPSK signals, with 90° phase difference between the two signals. As a result, both the transmitter and receiver designs are similar to those in DPSK systems. A DPSK transmitter used for communication shows a feedback loop in the precoder with a time delay "T" feeding into an exclusive-or gate along with the input data stream.

<sup>&</sup>lt;sup>19</sup> Coherent WDM Technologies, INFINERA CORPORATION, https://www.infinera.com/wp-content/uploads/2015/07/Infinera\_Coherent\_Tech.pdf at 4 (last visited Oct. 26, 2016) at 5. <sup>20</sup> See, e.g., Coherent WDM Technologies, INFINERA CORPORATION,

https://www.infinera.com/wp-content/uploads/2015/07/Infinera\_Coherent\_Tech.pdf at 4 (last visited Oct. 26, 2016).

<sup>&</sup>lt;sup>21</sup> *Id.* at 5.

- 46. On information and belief, the Infinera DTN Accused Instrumentalities comprise a controller having a controller output electronic data stream of a plurality of bits, each bit being either a binary zero or a binary one, the phase modulator creating a phase-modulated optical signal, for each bit the phase modulator imparting on the light for each binary zero of the controller output electronic data stream either a first phase corresponding to the binary zero or a second phase offset 180 degrees from the first phase corresponding to the binary one so as to create the phase-modulated optical signal. For example, in a DQPSK transmitter, one modulator provides a phase modulation of 0 and  $\pi$  (i.e. 0° and 180°) similar to DPSK signals. Another modulator provides a phase modulation of  $\pm \pi/2$  (i.e.  $\pm 90^{\circ}$ ). Thus, both modulations employ 180° phase offsets.
- 47. On information and belief, the Infinera DTN Accused Instrumentalities comprise a transmitter having an optical output for the phase-modulated optical signal, the phase-modulated optical signal at the optical output being free of amplitude modulation as a function of the input electronic data stream.
- 48. For example, a previous figure includes a DQPSK transmitter in the Infinera DTN Accused Instrumentalities. The previous figure depicts an optical signal phase modulated based on data. For example the DQPSK transmitter used for communications is representative and is exemplary of the type of transmitter that, on information and belief, is used in the Infinera DTN Accused Instrumentalities. On information and belief, the transmitter comprises an encoder encoding an input data stream and then controlling the phase modulator accordingly to phase modulate the light. On information and belief, the transmitter comprises phase modulators which are used to modulate optical signal in the Infinera DTN Accused Instrumentalities. On information and belief, Infinera DTN Accused Instrumentalities comprise an input data stream

entering an exclusive-or function, which requires a binary/digital input. On information and belief, the modulated signal is free of amplitude modulation, consistent with both the '055 Patent and the Infinera DTN Accused Instrumentalities that, on information and belief, utilized transmitter and controller designs similar to those described herein.

- 49. On information and belief, Defendant has directly infringed and continues to directly infringe the '055 Patent by, among other things, making, using, offering for sale, and/or selling the '055 Infinera DTN Accused Instrumentalities. On information and belief, such products and/or services are covered by one or more claims of the '055 Patent's including at least claim 15.
- 50. By making, using, offering for sale, and/or selling the Infinera DTN Accused Instrumentalities infringing the '055 Patent, Defendant has injured Oyster and is liable to Oyster for infringement of the '055 Patent pursuant to 35 U.S.C. § 271(a) directly and/or under the doctrine of equivalents.
- 51. In addition, Defendant is actively inducing others, such as its customers and end users of Infinera DTN Accused Instrumentalities, services based thereupon, and related products and/or processes, to directly infringe each and every claim limitation, including without limitation claim 15 of the '055 Patent, in violation of 35 U.S.C. § 271(b). Upon information and belief, Defendant's customers and/or end users have directly infringed and are directly infringing each and every claim limitation, including without limitation claim 15 of the '055 Patent.

  Defendant has actual knowledge of the '055 Patent at least as of service of this Complaint.

  Defendant is knowingly inducing its customers and/or end users to directly infringe the '055 Patent, with the specific intent to encourage such infringement, and knowing that the induced acts constitute patent infringement. Defendant's inducement includes, for example, providing

technical guides, product data sheets, demonstrations, software and hardware specifications, installation guides, and other forms of support that induce its customers and/or end users to directly infringe the '055 Patent.

- 52. To the extent facts learned in discovery show that Defendant's infringement of the '055 Patent is or has been willful, Oyster reserves the right to request such a finding at time of trial.
- 53. As a result of Defendant's infringement of the '055 Patent, Oyster has suffered monetary damages in an amount adequate to compensate for Defendant's infringement, but in no event less than a reasonable royalty for the use made of the invention by Defendant, together with interest and costs as fixed by the Court, and Oyster will continue to suffer damages in the future unless Defendant's infringing activities are enjoined by this Court.
- 54. Unless a permanent injunction is issued enjoining Defendant and its agents, employees, representatives, affiliates, and all others acting or in active concert therewith from infringing the '055 Patent, Oyster will be greatly and irreparably harmed.

## **COUNT IV**

## **INFRINGEMENT OF THE '592 PATENT**

- 55. Oyster references and incorporates by reference paragraphs 1 through 54 of this Complaint.
- 56. On information and belief, Defendant makes, use, offers for sale and/or sells in the United States Infinera DTN Accused Instrumentalities that infringe various claims of the '592 Patent, and continues to do so.
- 57. On information and belief, the Infinera DTN Accused Instrumentalities comprise a card for transmitting data over at least one optical fiber, as shown in the exemplary figures

above. As another example, Infinera advertised that "the basic principle of amplitude/phase modulation in which there is a simple transmitter circuit that uses a Mach-Zehnder modulator (MZM) to encode one data stream onto the optical carrier."<sup>22</sup> Also, as depicted in an exemplary figure above, the "light from the laser enters the MZM at Point A, and is divided in two so that it passes over the upper and lower arms of the waveguide."<sup>23</sup>

- 58. On information and belief, the Infinera DTN Accused Instrumentalities comprise a transmitter having at least one light source, as shown in the exemplary figures above. As another example, Infinera advertised that "the basic principle of amplitude/phase modulation in which there is a simple transmitter circuit that uses a Mach-Zehnder modulator (MZM) to encode one data stream onto the optical carrier."<sup>24</sup> Also, as depicted in an exemplary figure above, the "light from the laser enters the MZM at Point A, and is divided in two so that it passes over the upper and lower arms of the waveguide."25
- 59. On information and belief, the Infinera DTN Accused Instrumentalities comprise a phase modulator for phase modulating light from the source so as to create phase-modulated optical signals in the light as a function of an input electronic data stream. The exemplary figures above show Infinera DTN System Architecture line fibers connected to transmitter photonic integrated circuit and receiver photonic integrated circuit.<sup>26</sup> The exemplary figures above includes a DQPSK transmitter in the Infinera DTN Accused Instrumentalities, and depict

<sup>&</sup>lt;sup>22</sup> Coherent WDM Technologies, INFINERA CORPORATION, https://www.infinera.com/wpcontent/uploads/2015/07/Infinera\_Coherent\_Tech.pdf at 4 (last visited Oct. 26, 2016). <sup>23</sup> *Id*.

<sup>&</sup>lt;sup>24</sup> *Id*.

<sup>&</sup>lt;sup>25</sup> *Id*.

<sup>&</sup>lt;sup>26</sup> *Id*.

an encoder encoding an input data stream and then controlling the phase modulator accordingly to phase modulate the light.

- 60. On information and belief, the Infinera DTN Accused Instrumentalities comprise a receiver having an interferometer for reading received optical signals, the interferometer having a delay loop fiber. For example, a standard receiver for a DQPSK system has interferometers, each with a path difference between its two arms of time "T". This path length difference has one arm of each interferometer longer than the other.
- On information and belief, the Infinera DTN Accused Instrumentalities comprise a fastening device for securing the delay loop fiber. For example, the interferometer device for the Infinera DTN Accused Instrumentalities are likely packaged in an industry standard module. The module, on information and belief, must be fastened and soldered to a circuit board for operation and inside the module the subcomponents, including the delay, must be secured to the package or package substrate.
- 62. On information and belief, Defendant have directly infringed and continue to directly infringe the '592 Patent by, among other things, making, using, offering for sale, and/or selling the Infinera DTN Accused Instrumentalities. On information and belief, such products and/or services are covered by one or more claims of the '592 Patent's including at least claim 1.
- 63. By making, using, offering for sale, and/or selling the Infinera DTN Accused Instrumentalities infringing the '592 Patent, Defendant has injured Oyster and is liable to Oyster for infringement of the '592 Patent pursuant to 35 U.S.C. § 271(a) directly and/or under the doctrine of equivalents.
- 64. In addition, Defendant is actively inducing others, such as its customers and end users of Infinera DTN Accused Instrumentalities, services based thereupon, and related products

and/or processes, to directly infringe each and every claim limitation, including without limitation claim 1 of the '592 Patent, in violation of 35 U.S.C. § 271(b). Upon information and belief, Defendant's customers and/or end users have directly infringed and are directly infringing each and every claim limitation, including without limitation claim 1 of the '592 Patent.

Defendant has actual knowledge of the '592 Patent at least as of service of this complaint.

Defendant is knowingly inducing its customers and/or end users to directly infringe the '592 Patent, with the specific intent to encourage such infringement, and knowing that the induced acts constitute patent infringement. Defendant's inducement includes, for example, providing technical guides, product data sheets, demonstrations, software and hardware specifications, installation guides, and other forms of support that induce its customers and/or end users to directly infringe the '592 Patent.

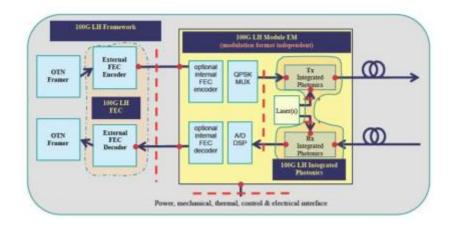
- 65. To the extent facts learned in discovery show that Defendant's infringement of the '592 Patent is or has been willful, Oyster reserves the right to request such a finding at time of trial.
- 66. As a result of Defendant's infringement of the '592 Patent, Oyster has suffered monetary damages in an amount adequate to compensate for Defendant's infringement, but in no event less than a reasonable royalty for the use made of the invention by Defendant, together with interest and costs as fixed by the Court, and Oyster will continue to suffer damages in the future unless Defendant's infringing activities are enjoined by this Court.
- 67. Unless a permanent injunction is issued enjoining Defendant and its agents, employees, representatives, affiliates, and all others acting or in active concert therewith from infringing the '592 Patent, Oyster will be greatly and irreparably harmed.

### **COUNT V**


# **INFRINGEMENT OF THE '327 PATENT**

- 68. Oyster references and incorporates by reference paragraphs 1 through 67 of this Complaint.
- 69. On information and belief, Defendant makes, use, offers for sale and/or sells in the United States the Accused Instrumentalities that infringe various claims of the '327 Patent, and continues to do so. These products include, for example, Infinera's DTN-X Family, Cloud Xpress Family, and Transmode's TM-4000 platforms.<sup>27</sup> The exemplary infringing products shall be referred to hereinafter as the "Infinera DTN-X Accused Instrumentalities."
- 70. On information and belief, the Infinera DTN-X Accused Instrumentalities are transceiver card for a telecommunications box for transmitting data over a first optical fiber and receiving data over a second optical fiber. The Infinera DTN-X Accused Instrumentalities, on information and belief, are designed in accordance with Optical Internetworking Forum ("OIF") specifications. The implementation of an exemplary OIF standardized DP-QPSK transceiver for sending and receiving data over optical fibers is depicted below. The blocks shown below are printed on a single circuit board or card.

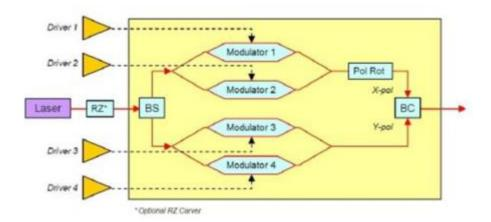
<sup>&</sup>lt;sup>27</sup> See, e.g., Products Overview, Infinera Corporation, https://www.infinera.com/products/overview/ (last visited Oct. 26, 2016); The Infinera Intelligent Transport Network Portfolio, Infinera Corporation, https://www.infinera.com/wp-content/uploads/2015/07/infinera-br-product-overview-transport-networks.pdf (last visited Oct. 26, 2016).



The figure below depicts a product designed in accordance with the OIF CFP2 ACO standard, which shows a module or card that is implemented in a telecommunications box or system.



71. On information and belief, the Infinera DTN-X Accused Instrumentalities comprise a transmitter for transmitting data over the first optical fiber, the transmitter having a laser, a modulator, and a controller receiving input data and controlling the modulator as a function of the input data, the transmitter transmitting optical signals for telecommunication as a function of the input data. For example, the Infinera DTN-X Accused Instrumentalities designed in accordance with the OIF 100G standard comprise a laser and a modulator. As shown in the figure below, OIF 100G Standard devices employ lasers and modulators.



As shown in the figure below, the Infinera DTN-X Accused Instrumentalities designed in accordance with the OIF CFP2 ACO Standard contain a transmitter (Tx Coherent Optics) with a laser, a modulator, and a driver which is configured to receive input data and control the modulator to generate a first optical signal as a function of the input data.

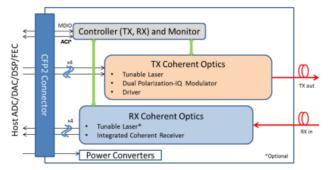


Figure 2 CFP2-ACO Module High Level Block Diagram

The figure below depicts an exemplary controller consistent with the OIF CPA2 ACO Standard, and, on information and belief, utilized by the Infinera DTN-X Accused Instrumentalities that is configured to receive input data and control the modulator to generate a first optical signal as a function of the input data.

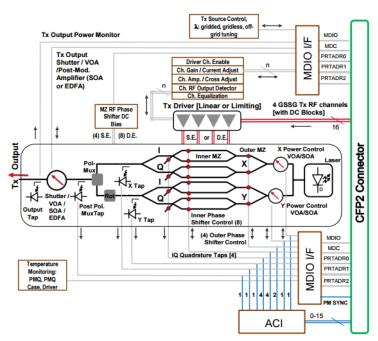
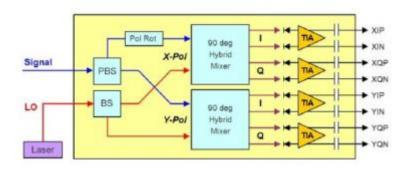


Figure 4: Superset Transmit Function Block Diagram with an MDIO plus Full Superset Analog Control Interface (ACI)

- 72. On information and belief, the Infinera DTN-X Accused Instrumentalities comprise a fiber output optically connected to the laser for connecting the first optical fiber to the card. For example, the Infinera DTN-X Accused Instrumentalities designed in accordance with the OIF 100G Standard utilize a laser's optical output as connected through "Tx Integrated Photonics" and an output to reach the optical transmission fiber, as depicted in a previous figure. A first optical fiber is also depicted in a figure shown above at the "Tx out" of the exemplary OIF CFP2 ACO Standardized module.
- 73. On information and belief, the Infinera DTN-X Accused Instrumentalities comprise a fiber input for connecting the second optical fiber to the card. A previous figure depicts fiber receiving the data going into the transceiver card.
- 74. On information and belief, the Infinera DTN-X Accused Instrumentalities comprise a receiver optically connected to the fiber input for receiving data from the second optical fiber. For example, the figure below depicts the receiver module that receives the optical

signal from the receiver fiber at "Signal." For example, the Infinera DTN-X Accused Instrumentalities designed in accordance with the OIF 100G Standard utilize a receiver module, which receives the optical signal from the receiver fiber at "Signal", as depicted in the figure below.



A receiver is also depicted in the figure below, between the RX Coherent optics block at the CFP2 Connector. The figure below, which further describes a module designed in accordance with the OIF CPD2 ACO Standard, also depicts a receiver.

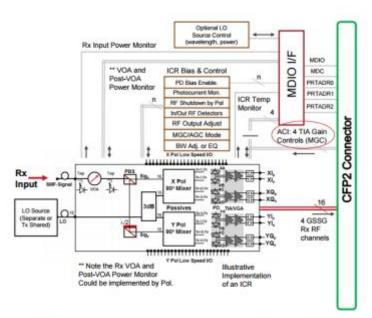
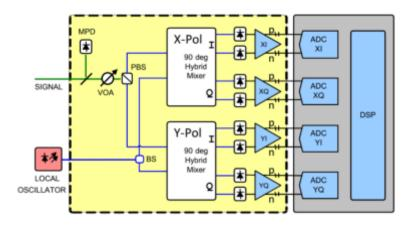


Figure 6: Superset Receive Function Block Diagram with an MDIO plus Full Superset Analog Control Interface (ACI)

75. On information and belief, the Infinera DTN-X Accused Instrumentalities comprise an energy level detector optically connected between the receiver and the fiber input to

measure an energy level of the optical signals, wherein the energy level detector includes a plurality of thresholds. For example, the Infinera DTN-X Accused Instrumentalities designed in accordance with the OIF 100G Standard contain an energy level detector (power tap or monitor photodetector ("MPD")), as the OIF 100G Standard specifies an integrated receiver module whose functional diagram is shown in the figure below.



One of the basic requirements for the coherent receiver is an optical power tap or monitor photodiode ("MPD") in the signal input path. This MPD provides a representation of the optical signal strength in the form of an electrical signal. The electrical signal is measured, and provides an indication of the energy level of the optical signal. Table 1 specifies the opto-electrical properties of the receiver. The average optical power of the operating signal has minimum, typical and maximum threshold values.

Table 1

Table 7: Opto-electrical properties

Parameter	Units	Min	Тур	Max	Comments
Symbol Rate	GBaud			32	
Operating Signal Power	dBm	-18	-10	0	Average optical power
Local Oscillator Power	dBm				See Figure 5 for recommended operating conditions.
Linear output swing adjustment range					Peak to peak, differential, AC
Standard	mVppd	300	500	700	coupled
Extended	mVppd	400		900	

The defined parameters (e.g., current, average, minimum, and maximum) for the receiver input power are as depicted in Table 2 below.

Table 2

Rx Total Optical Power Monitoring [13.3 Provides Existing MIS Rx Input Power Monitoring Registers]					
B4E0	1	RO	15~0	Current Input Power [Total Rx	A signed 16-bit integer with the LSB =
[000]				Optical]	0.01dBm. [2.6 commentary: Preferred Register for CFP2-ACO <i>Total</i> Current Rx Input Power.]
[2.0] [000]	1	RO	15~0	Average Input Power over PM interval [Total Rx Optical]	A signed 16-bit integer with the LSB = 0.01dBm. [2.6 commentary: Preferred Register for CFP2-ACO Average Total Current Rx Input Power.]
[2.0] [000]	1	RO	15~0	Minimum Input Power over PM interval [Total Rx Optical]	A signed 16-bit integer with the LSB = 0.01dBm. [2.6 commentary: Preferred Register for CFP2-ACO Minimum Total Current Rx Input Power.]
B510 [2.0] [000]	1	RO	15~0	Maximum Input Power over PM interval [Total Rx Optical]	A signed 16-bit integer with the LSB = 0.01dBm. [2.6 commentary: Preferred Register for CFP2-ACO Maximum Total Current Rx Input Power.]

Tables 1 and 2 above specify the opto-electrical properties of the receiver. The average optical power of the operating signal has minimum, typical and maximum threshold values.

- 76. On information and belief, Defendant has directly infringed and continues to directly infringe the '327 Patent by, among other things, making, using, offering for sale, and/or selling the Infinera DTN-X Accused Instrumentalities. On information and belief, such products and/or services are covered by one or more claims of the '327 Patent's including at least claim 1.
- 77. By making, using, offering for sale, and/or selling the Infinera DTN-X Accused Instrumentalities infringing the '327 Patent, Defendant has injured Oyster and is liable to Oyster for infringement of the '327 Patent pursuant to 35 U.S.C. § 271(a) directly and/or under the doctrine of equivalents.
- 78. In addition, Defendant actively induces others, including without limitation customers and end users of the Infinera DTN-X Accused Instrumentalities, to directly infringe each and every claim limitation, including without limitation claim 1 of the '327 Patent, in

violation of 35 U.S.C. § 271(b). Upon information and belief, Defendant's customers and/or end users have directly infringed and are directly infringing each and every claim limitation, including without limitation claim 1 of the '327 Patent. Defendant has actual knowledge of the '327 Patent at least as of service of this Complaint. Defendant is knowingly inducing its customers and/or end users to directly infringe the '327 Patent, with the specific intent to encourage such infringement, and knowing that the induced acts constitute patent infringement. Defendant's inducement includes, for example, providing technical guides, product data sheets, demonstrations, software and hardware specifications, installation guides, and other forms of support that induce its customers and/or end users to directly infringe the '327 Patent.

- 79. To the extent facts learned in discovery show that Defendant's infringement of the '327 Patent is or has been willful, Oyster reserves the right to request such a finding at time of trial.
- 80. As a result of Defendant's infringement of the '327 Patent, Oyster has suffered monetary damages in an amount adequate to compensate for Defendant's infringement, but in no event less than a reasonable royalty for the use made of the invention by Defendant, together with interest and costs as fixed by the Court, and Oyster will continue to suffer damages in the future unless Defendant's infringing activities are enjoined by this Court.
- 81. Unless a permanent injunction is issued enjoining Defendant and its agents, employees, representatives, affiliates, and all others acting or in active concert therewith from infringing the '327 Patent, Oyster will be greatly and irreparably harmed.

### COUNT VI

# **INFRINGEMENT OF THE '511 PATENT**

- 82. Oyster references and incorporates by reference paragraphs 1 through 81 of this Complaint.
- 83. On information and belief, Defendant makes, use, offers for sale and/or sells in the United States the Infinera DTN-X Accused Instrumentalities that infringe various claims of the '511 Patent, and continues to do so.
- 84. On information and belief, the Infinera DTN-X Accused Instrumentalities practice a method for operating an optical fiber multiplexor in a phase modulation mode. The '511 Accused Instrumentalities, on information and belief, are designed in accordance with the OIF 100G Standard specifying DP-QPSK as the modulation format for 100G. On information and belief, the Infinera DTN-X Accused Instrumentalities are also designed in accordance with the OIF CFP2 ACO Standard. Exemplary figures above depict the implementation of an exemplary OIF standardized DP-QPSK transceiver for sending and receiving data over optical fibers. The blocks depicted above are typically printed on a single circuit board or card used in optical fiber multiplexor systems. The exemplary figures above further depict a product designed in accordance with the OIF CFP2 ACO standard, which shows a module or card that is implemented in optical fiber multiplexor systems.
- 85. On information and belief, the Infinera DTN-X Accused Instrumentalities perform the step of feeding input data to a controller of a transmitter of a telecommunications box, the telecommunications box having an electronic data input for the input data and an electronic data output. For example, the Infinera DTN-X Accused Instrumentalities designed in accordance with the OIF 100G standard comprise a laser and a modulator. As shown above, OIF

100G Standard devices employ lasers and modulators. The signal passes to the transceiver module. Data is converted to drive signals to control the optical modulators. A transmit laser provides the light source for the modulators. On the receive side the incoming signal is mixed with a local oscillator, demodulated into components, detected, amplified, digitized, then passed into the DSP module.

- 86. On information and belief, the Infinera DTN-X Accused Instrumentalities perform the step of using the controller, controlling a modulator to phase modulate light from a laser as a function of the input data. For example, the Infinera DTN-X Accused Instrumentalities designed in accordance with the OIF 100G Standard utilized a transceiver where data is converted to drive signals to control the optical modulators, as previously shown.
- 87. On information and belief, the Infinera DTN-X Accused Instrumentalities perform the step of sending the modulated light as an optical signal from the transmitter over an optical fiber. For example, the Infinera DTN-X Accused Instrumentalities designed in accordance with the OIF 100G transmit phase modulated optical signal over an optical fiber, as previously shown. An exemplary fiber input optically connected to the receiver and configured to optically connect the second optical fiber to the transceiver card is also depicted in a previous figure at the "Rx in" of the exemplary OIF-CFP2-ACO Standardized module, and at the connection between the RX Coherent Optics block and the CFP2 Connector.
- 88. On information and belief, the Infinera DTN-X Accused Instrumentalities perform the step of receiving the optical signals from the optical fiber at a receiver of a further telecommunications box and converting the optical signals to electronic output data. For example, on information and belief the Infinera DTN-X Accused Instrumentalities designed in

accordance with the OIF-DPC-RX Standard utilize an integrated receiver module as shown in the exemplary figures above.

- 89. On information and belief, the Infinera DTN-X Accused Instrumentalities perform the step of passing the phase-modulated optical signals to a photodetector to produce an electric signal. For example, the Infinera DTN-X Accused Instrumentalities designed in accordance with the OIF 100G and OIF-DPC-RX Standards utilize a monitoring photodiode (MPD) that taps and receives the phase-modulated incoming optical signal and produces an electrical signal in response, as depicted in a previous figure.
- 90. On information and belief, the Infinera DTN-X Accused Instrumentalities perform the step of filtering the electrical signal to produce an average optical power. For example, the Infinera DTN-X Accused Instrumentalities designed in accordance with the OIF 100G Standard contain an energy level detector (power tap or monitor photodiode (MPD)), as the OIF 100G Standard specifies an integrated receiver module whose functional diagram is shown in an exemplary figure above. One of the basic requirements for the coherent receiver is an optical power tap or MPD in the signal input path. Table 1 specifies the opto-electrical properties of the receiver. The average optical power of the operating signal has minimum, typical and maximum threshold values. The OIF CFP2 ACO Standard also requires an Intradyne Coherent Receiver optical power monitoring functionality, as depicted in Table 2.
- 91. On information and belief, Defendant has directly infringed and continues to directly infringe the '511 Patent by, among other things, making, using, offering for sale, and/or selling the Infinera DTN-X Accused Instrumentalities. On information and belief, such products and/or services are covered by one or more claims of the '511 Patent's including at least claim 9.

- 92. By making, using, offering for sale, and/or selling the Accused Instrumentalities infringing the '511 Patent, Defendant has injured Oyster and is liable to Oyster for infringement of the '511 Patent pursuant to 35 U.S.C. § 271(a) directly and/or under the doctrine of equivalents.
- 93. In addition, Defendant is actively inducing others, such as its customers and end users of Accused Instrumentalities, services based thereupon, and related products and/or processes, to directly infringe each and every claim limitation, including without limitation claim 1 of the '511 Patent, in violation of 35 U.S.C. § 271(b). Upon information and belief, Defendant's customers and/or end users have directly infringed and are directly infringing each and every claim limitation, including without limitation claim 9 of the '511 Patent. Defendant has actual knowledge of the '511 Patent at least as of service of this Complaint. Defendant is knowingly inducing its customers and/or end users to directly infringe the '511 Patent, with the specific intent to encourage such infringement, and knowing that the induced acts constitute patent infringement. Defendant's inducement includes, for example, providing technical guides, product data sheets, demonstrations, software and hardware specifications, installation guides, and other forms of support that induce its customers and/or end users to directly infringe the '511 Patent.
- 94. To the extent facts learned in discovery show that Defendant's infringement of the '511 Patent is or has been willful, Oyster reserves the right to request such a finding at time of trial.
- 95. As a result of Defendant's infringement of the '511 Patent, Oyster has suffered monetary damages in an amount adequate to compensate for Defendant's infringement, but in no event less than a reasonable royalty for the use made of the invention by Defendant, together

with interest and costs as fixed by the Court, and Oyster will continue to suffer damages in the future unless Defendant's infringing activities are enjoined by this Court.

96. Unless a permanent injunction is issued enjoining Defendant and its agents, employees, representatives, affiliates, and all others acting or in active concert therewith from infringing the '511 Patent, Oyster will be greatly and irreparably harmed.

## **COUNT VII**

## **INFRINGEMENT OF THE '898 PATENT**

- 97. Oyster references and incorporates by reference paragraphs 1 through 96 of this Complaint.
- 98. On information and belief, Defendant makes, use, offers for sale and/or sells in the United States the Infinera DTN-X Accused Instrumentalities that infringe various claims of the '898 Patent, and continues to do so.
- 99. On information and belief, the Infinera DTN-X Accused Instrumentalities are a transceiver card for a telecommunications box for transmitting data over a first optical fiber and receiving data over a second optical fiber. The Infinera DTN-X Accused Instrumentalities, on information and belief, are designed in accordance with OIF 100G Standard. OIF has focused on DP-QPSK as the modulation format for 100G. On information and belief, the Infinera DTN-X Accused Instrumentalities are also designed in accordance with the OIF CFP2 ACO Standard. A previous figure illustrates the implementation of an exemplary OIF standardized DP-QPSK transceiver for sending and receiving data over optical fibers. The blocks depicted above are typically printed on a single circuit board or card. The exemplary figures above also depict an exemplary product designed in accordance with the OIF CFP2 ACO standard, which shows a module or card that is implemented in a telecommunications box or system.

- 100. On information and belief, the Infinera DTN-X Accused Instrumentalities comprise a transmitter having a laser, a modulator, and a controller configured to receive input data and control the modulator to generate a first optical signal as a function of the input data. For example, the Infinera DTN-X Accused Instrumentalities designed in accordance with the OIF 100G standard comprise a laser and a modulator. As previously shown, OIF 100G Standard devices employ lasers and modulators. As previously shown, the Accused Instrumentalities designed in accordance with the OIF CFP2 ACO Standard contain a transmitter (Tx Coherent Optics) with a laser, a modulator, and a driver which is configured to receive input data and control the modulator to generate a first optical signal as a function of the input data. The figures above depict an exemplary controller consistent with the OIF CPA2 ACO Standard, and, on information and belief utilized by the Infinera DTN-X Accused Instrumentalities, that is configured to receive input data and control the modulator to generate a first optical signal as a function of the input data.
- 101. On information and belief, the Infinera DTN-X Accused Instrumentalities comprise a fiber output optically connected to the transmitter and configured to optically connect the first optical fiber to the transceiver card. For example, the Infinera DTN-X Accused Instrumentalities designed in accordance with the OIF 100G Standard utilize a laser's optical output as connected through the "Tx Integrated Photonics" depicted in a previous figure. Also depicted in a previous figure is an output to reach the optical transmission fiber. A first optical fiber is also depicted in a figure shown previously at the "Tx out" of the exemplary OIF CFP2 ACO Standardized module.
- 102. On information and belief, the Infinera DTN-X Accused Instrumentalities comprise a receiver configured to receive a second optical signal from the second optical fiber

and to convert the second optical signal to output data. For example, the Infinera DTN-X Accused Instrumentalities designed in accordance with the OIF 100G Standard utilize a receiver module depicted in a previous figure that receives the optical signal from the receiver fiber at "Signal." An exemplary receiver is also depicted above between the RX Coherent optics block at the CFP2 Connector. A a module designed in accordance with the OIF CPD2 ACO Standard is also depicted in the exemplary figures above, which show a receiver.

- 103. On information and belief, the Infinera DTN-X Accused Instrumentalities comprise a fiber input optically connected to the receiver and configured to optically connect the second optical fiber to the transceiver card. For example, the Infinera DTN-X Accused Instrumentalities designed in accordance with the OIF 100G Standard connect the laser's optical output through the "Rx Integrated Photonics", and also specify an output to reach the optical transmission fiber, as depicted in a previous figure. An exemplary fiber input optically connected to the receiver and configured to optically connect the second optical fiber to the transceiver card is also depicted above at the "Rx in" of the exemplary OIF CFP2 ACO Standardized module, and at the connection between the RX Coherent Optics block and the CFP2 Connector.
- 104. On information and belief, the Infinera DTN-X Accused Instrumentalities comprise an energy level detector optically connected between the receiver and the fiber input to measure an energy level of the second optical signal, wherein the energy level detector includes a plurality of thresholds. For example, the Infinera DTN-X Accused Instrumentalities designed in accordance with the OIF 100G Standard and, for example, the OIF DPC RX Standard, contain an energy level detector depicted by the monitoring photodiode ("MPD"). The OIF 100G and OIF DPC RX Standards specify an integrated receiver module whose functional diagram is shown in

a previous figure. One of the basic requirements for the coherent receiver is an optical power tap (monitor photodiode or "MPD") in the signal input path. This MPD provides a representation of the optical signal strength in the form of an electrical signal. The electrical signal is measured, and provides an indication of the energy level of the optical signal. Table 1 specifies the optoelectrical properties of the receiver. The average optical power of the operating signal has minimum, typical and maximum threshold values. The OIF CFP2 ACO Standard also requires an Intradyne Coherent Receiver optical power monitoring functionality, (Rx Input Power Monitor) as shown in a previous figure. The defined parameters (e.g., current, average, minimum, and maximum) for the receiver input power are as depicted in Table 2.

- 105. On information and belief, Defendant has directly infringed and continues to directly infringe the '898 Patent by, among other things, making, using, offering for sale, and/or selling the Infinera DTN-X Accused Instrumentalities. On information and belief, such products and/or services are covered by one or more claims of the '898 Patent's including at least claim 1.
- 106. By making, using, offering for sale, and/or selling the Infinera DTN-X Accused Instrumentalities infringing the '898 Patent, Defendant has injured Oyster and is liable to Oyster for infringement of the '898 Patent pursuant to 35 U.S.C. § 271(a) directly and/or under the doctrine of equivalents.
- 107. In addition, Defendant is actively inducing others, such as its customers and end users of Infinera DTN-X Accused Instrumentalities, services based thereupon, and related products and/or processes, to directly infringe each and every claim limitation, including without limitation claim 1 of the '898 Patent, in violation of 35 U.S.C. § 271(b). Upon information and belief, Defendant's customers and/or end users have directly infringed and are directly infringing each and every claim limitation, including without limitation claim 1 of the '898 Patent.

Defendant has actual knowledge of the '898 Patent at least as of service of this Complaint.

Defendant is knowingly inducing its customers and/or end users to directly infringe the '898

Patent, with the specific intent to encourage such infringement, and knowing that the induced acts constitute patent infringement. Defendant's inducement includes, for example, providing technical guides, product data sheets, demonstrations, software and hardware specifications, installation guides, and other forms of support that induce its customers and/or end users to directly infringe the '898 Patent.

- 108. To the extent facts learned in discovery show that Defendant's infringement of the '898 Patent is or has been willful, Oyster reserves the right to request such a finding at time of trial.
- 109. As a result of Defendant's infringement of the '898 Patent, Oyster has suffered monetary damages in an amount adequate to compensate for Defendant's infringement, but in no event less than a reasonable royalty for the use made of the invention by Defendant, together with interest and costs as fixed by the Court, and Oyster will continue to suffer damages in the future unless Defendant's infringing activities are enjoined by this Court.
- 110. Unless a permanent injunction is issued enjoining Defendant and its agents, employees, representatives, affiliates, and all others acting or in active concert therewith from infringing the '898 Patent, Oyster will be greatly and irreparably harmed.

#### PRAYER FOR RELIEF

Plaintiff respectfully requests the following relief from this Court:

- A. A judgment that Defendant has infringed one or more claims of the '816, '952, '055, '592, '327, '511, and/or '898 Patents;
  - B. A permanent injunction enjoining Defendant and its officers, directors, agents,

affiliates, employees, divisions, branches, subsidiaries, parents, and all others acting in active concert or participation with Defendant, from infringing the '816, '952, '055, '592, '327, '511, and/or '898 Patents;

- C. A judgment and order requiring Defendant to pay Oyster its damages, costs, expenses, and prejudgment and post-judgment interest for Defendant's acts of infringement in accordance with 35 U.S.C. § 284;
- D. A judgment and order requiring Defendant to provide accountings and to pay supplemental damages to Oyster, including, without limitation, prejudgment and post-judgment interest;
- E. A judgment and order finding that this is an exceptional case within the meaning of 35 U.S.C. § 285 and awarding to Oyster its reasonable attorneys' fees against Defendant; and
  - F. Any and all other relief to which Oyster may show itself to be entitled.

## **JURY TRIAL DEMANDED**

Pursuant to Rule 38 of the Federal Rules of Civil Procedure, Oyster requests a trial by jury of any issues so triable by right.

Dated: November 23, 2016 Respectfully submitted,

/s/ Marc A. Fenster

Marc Fenster (CA SB No. 181067) Reza Mirzaie (CA SB No. 246953) Jeffrey Liao (CA SB No. 288994)

Arka D. Chatterjee (CA SB No. 268546)

**RUSS AUGUST & KABAT** 

12424 Wilshire Boulevard 12th Floor

Los Angeles, California 90025 Telephone: 310-826-7474

Telephone: 310-826-7474 Facsimile: 310-826-6991

E-mail: mfenster@raklaw.com E-mail: rmirzaie@raklaw.com E-mail: jliao@raklaw.com

E-mail: achatterjee@raklaw.com

S. Calvin Capshaw State Bar No. 03783900

Elizabeth DeRieux

State Bar No. 05770585

D. Jeffrey Rambin

State Bar No. 00791478

CAPSHAW DERIEUX LLP

114 E. Commerce Ave.

Gladewater, Texas 75647

Mailing Address:

P.O. Box 3999

Longview, Texas 75606-3999

Tel. 903/236-9800

Fax 903/236-8787

Email: <a href="mailto:ccapshaw@capshawlaw.com">ccapshaw@capshawlaw.com</a> Email: <a href="mailto:irambin@capshawlaw.com">irambin@capshawlaw.com</a>

Attorneys for Plaintiff, *Oyster Optics LLC*